

in association with



# WMC8943 Washing Machine









Prepared connection to

external payment systems



690

Super Quick Wash 60°C



WiFi for ConnectLife



Prepared connection to external auto dosing units

# **Quick Overview**

- Load capacity: 9kg; Drum size: 80L
- Maximum spin speed: 1400 rpm
- Finish: Touch Proof™ Stainless steel
- 26 programmes
- Connection: 230V / 1ph / 16A / 50Hz / 3kW
- Electrical reconfiguration: Yes, 400V / 3ph / 10A / 3kW
- Pump and valve drain system machines available
- Prepared for Auto Dosing: Yes
- WiFi for ConnectLife: Yes
- Prepared for payment systems (coin, card and AIRwallet): Yes
- Tested over 30,000 cycles

# Construction

Operating position: Front-operated

Capacity: 9kg

Drum volume: 80L

Door opening: 31cm

Door opening angle: 180°

Door opening: Left hinge

Material: Stainless steel

Base plate: Waterproof with flood sensor

## Electrics

Connection power: 3,200W

**Fuse:** 16A

Electrical connection: 220-240V

Frequency: 50Hz

Length of power cable: 2.1m

Phases: 1



## Connection of water/drain

Cold and hot water connection: Size 3/4" (adapter 1/2" included)

Inlet hose: PEX inlet hose, able to withstand 10 bar at 95°C (tested to over 50 years)

Drainage capacity: 201/min

Drain system: Drain valve or pump available

## Dimensions

Dimensions (H × W × D): 850 × 595 × 706mm

Packaging dimensions: 920 × 640 × 776mm

Net weight: 92.5kg

Gross weight: 95.9kg

Adjustable feet: 10mm

Depth with door open: 965mm

Inlet hose, length: 1,500mm

Inlet hose: 1,600mm

# WMC8943 Washing Machine

### Functions

Detection and automatic correction of imbalance in the drum:  $\ensuremath{\mathsf{Yes}}$ 

Flood protection: Yes

Delayed start: Yes, up to 100 hours

Possible to connect and control via WIFI: Yes

Overheating protection: For motor and electronics

# Performance

Residual humidity: 49%

Heater power: 3,000W

Temperature range: Cold - 90°C

# Operations

Display type: TFT display

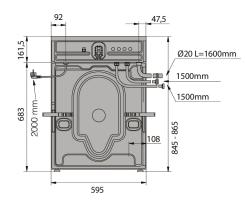
Language: CN, HR, CZ, DK, NL, EN, EE, FI, FR, DE, IT, JP, LV, LT, NO, PL, RU, SK, SL, ES, SE

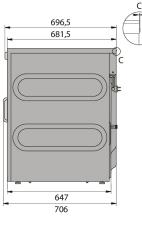
Detergent dispenser: Three compartment dispenser

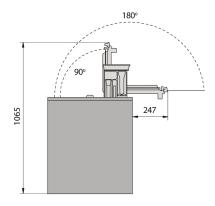
White/Coloured wash 60°C Professional	Wool and hand wash 40°C
White/Coloured wash 40°C Professional	MOP wash 60°C
Quick 60°C Professional	MOP wash 90°C
Quick 40°C Professional	Microfibre 40°C
White/colour 20 °C	Microfiber wash 60°C
Synthetic wash 40°C Professional	Disinfection 60°C
Drain	Disinfection 40°C
Spin	Disinfection 90°C
Rinse	
	White/Coloured wash 40°C Professional Quick 60°C Professional Quick 40°C Professional White/colour 20 °C Synthetic wash 40°C Professional Drain Spin

2,9

#### **Pump version**

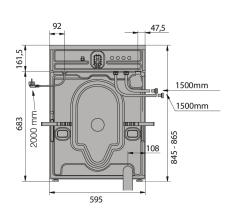


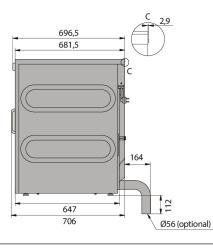


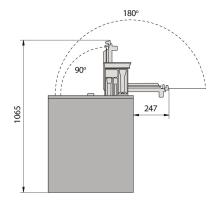


#### Valve version

**DC Products** 









Unit 25 Lodge Hill Industrial Park, Westbury Sub Mendip, Somerset, BA5 1EY t: 01749 870055 e: sales@dcproducts.co.uk w: www.laundry.dcproducts.co.uk